

SPECIAL COMMITTEE OF THE WHOLE (BUDGET) – DECEMBER 2, 2020 COMMUNICATIONS

Distributed December 2, 2020

ltem

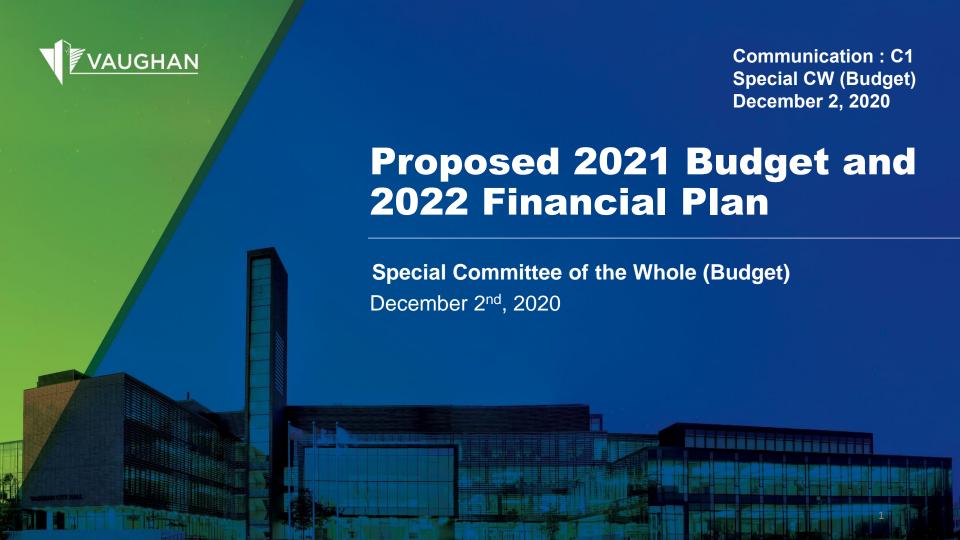
C1. Presentation material titled "*Proposed 2021 Budget and 2022 Financial Plan*".

1

Disclaimer Respecting External Communications

Communications are posted on the City's website pursuant to Procedure By-law Number 7-2011. The City of Vaughan is not responsible for the validity or accuracy of any facts and/or opinions contained in external Communications listed on printed agendas and/or agendas posted on the City's website.

Please note there may be further Communications.



Achieving Results!



New York's Central Park

Approaching

\$200 million raised for the Cortellucci Vaughan Hospital - The Ultimate Suits You campaign

Welcoming city 105 languages spoken More than

30,000

trees have been planted as part of the City's tree replacement plan



SAFEST COMMUNITIES
IN CANADA

Vaughan is the first municipality in Canada to sign

LEADERSHIP ACCORD
ON GENDER DIVERSITY

\$12.5 billion
ip building permits have been issued: \$428 million issued

One of the lowest tax rates in the GTA

19,000
BUSINESSES
employ more than
227,000
PEOPLE the
largest economy in York Region



Home to the first university in York Region NIAGARA

UNIVERSITY

The Cortellucci Vaughan Hospital will be Canada's first smart-technology hospital with a capacity of

550 beds

Recruitment is wrapping up for the new **Diversity**and Inclusion Task Force
and a Diversity and
Inclusion Officer

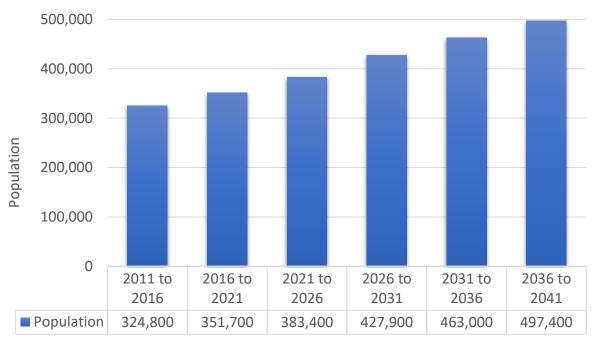
from Jan.1 - June 30, 2020

\$12 million for Hospice Vaughan Capital Campaign





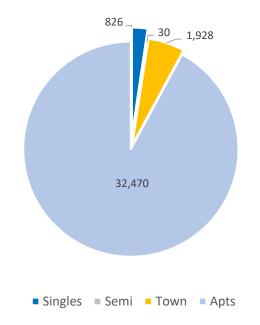
Growth and Sustainability



Note: The data above is to illustrate the trend only, the figures will be further refined through updates of new growth plans currently underway by the Province, Region and the City



Active Residential Development Proposals by Type





Strategic Planning and Budget Process



Community Outreach on Budget Process





Financial Sustainability and Fiscal Transparency

Council Endorsed Budget Guiding Principles Support Budget Priorities

Financial Sustainability

Guiding Principles

Principle 1

Consideration Towards Existing Service Levels

Principle 2

Growth Pays for Growth

Principle 3

New Initiatives to Enhance the City

Principles in Action

Approach to

- Infrastructure
- Services
- Managing Money



2021 Budget - Context

The full extent of COVID-19 remains unknown - the 2021 budget factors this heightened level of uncertainty.

Uncertainties:

- Duration and extent of COVID-19 pandemic and recovery phase
- Degree of "permanent" change to industry economics & value chains
- Impact on societal norms, consumer confidence and spending patterns
- Changes to work patterns....how and where people work
- Funding/support from Senior levels of Government

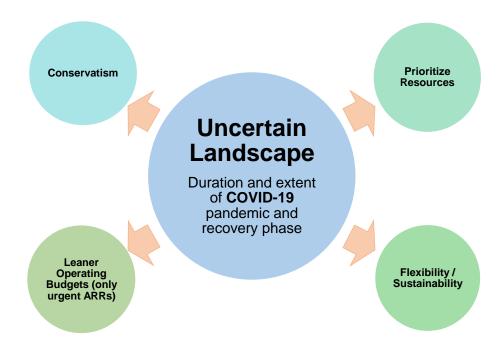
Financial Impacts to the City:

- Revenue risks User fees, Tax & Utility collection
- COVID-19 incremental spending
- Impact to capital delivery plans
- Service levels & delivery models
- Mitigation measures e.g. workforce re-balancing, cost containment
- Cash flow & liquidity
- Financial sustainability



2021 Budget – Guiding Principles

The City of Vaughan's budget is built on the principles of integrity, accountability and responsibility. It is focused on keeping property tax rates low, respecting taxpayers' hard-earned money and delivering quality public services.





Transformational City-BuildingVibrant City and Respected Community

- GTA West Multimodal Transportation Corridor
- Vaughan's Emerging Downtown

Improving Access to Healthcare







Transformational City-Building High Quality of Life & Civic Engagement

- Vaughan: The Green City
 - Residential energy retrofit program for homeowners
- Civic Engagement Task Forces
 - **Diversity and Inclusion**
 - Transportation & Infrastructure
 - Older Adult
 - **Economic Prosperity**





Budget Summary

2021 Operating and Two-Year Capital Plan:

Tax Supported Programs

Utility Rate Supported Programs

2021 Gross Operating \$318 million Two-Year Capital Plan \$512 million 2021 Gross Operating \$171 million Two-Year Capital Plan \$55 million

0% Tax Increase



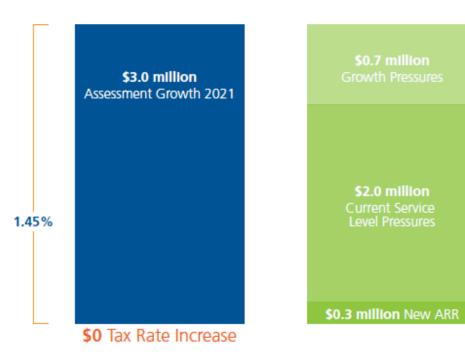
Proposed Tax Supported Operating Budget

(\$M)	2020 Approved Budget	2021 Proposed Budget	2022 Plan	
Gross Operating	320.8	317.9	333.8	
Less: Non-Tax Revenue	105.0	99.1	106.6	
Net Operating	215.8	218.8	227.2	
Assessment Growth	3.5	3.0	2.1	
Supplemental Taxation and PIL	5.9	5.9	5.8	
Net Levy Requirement	209.9	212.9	221.4	
Incremental Levy Requirement	5.7	3.0	8.5	
Incremental Tax Rate	2.85%	0.00%	3.00%	



2021 Tax Levy Analysis

Revenue



Expenditures



Proposed Water/Wastewater/ Stormwater Operating Budget

(\$M)	2020 Approved Budget	2021 Proposed Budget	2022 Plan
Revenue	189.8	167.7	174.3
Purchases	138.8	129.0	133.8
Gross Margin	51.0	38.7	40.5
Other Revenue	5.4	3.2	3.3
Expenditures			
Maintenance & Installation	17.2	14.7	15.2
General Administration	13.0	13.4	13.3
Other	2.5	2.5	2.9
Lifecycle Contribution	23.7	11.3	12.4
Total Expenditures	56.4	41.9	43.8
Net Budget	0.0	0.0	0.0
Water and Wastewater Rate Increase	0.0%*	2.9%	2.9%
Stormwater Charge Increase	0.0%	4.5%	4.5%

^{* 2020} Water and Wastewater Rate Increase budgeted at 9% was cancelled in-year in 2020 as a measure to provide financial assistance to residents during the pandemic.



2021 Water/Wastewater/ Stormwater Analysis

Water & Wastewater

CITY (operating) \$ 22.3 14%
 CITY (reserves) \$ 8.7 5%
 REGION (purchases) \$129.0 81%
 TOTAL \$160.0 100%

Stormwater

CITY (operating) \$ 8.3 76%
 CITY (reserves) \$ 2.6 24%
 TOTAL \$ 10.9 100%

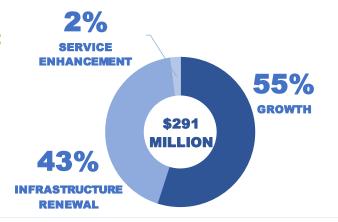
^{*}All financial figures are in millions of dollars



Sustainable Capital Project Investments

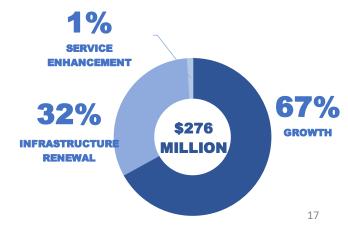
2021 Capital Investment

- Growth, \$160.8M
- Infrastructure Renewal, \$126.0M
- Service Enhancement, \$4.1M

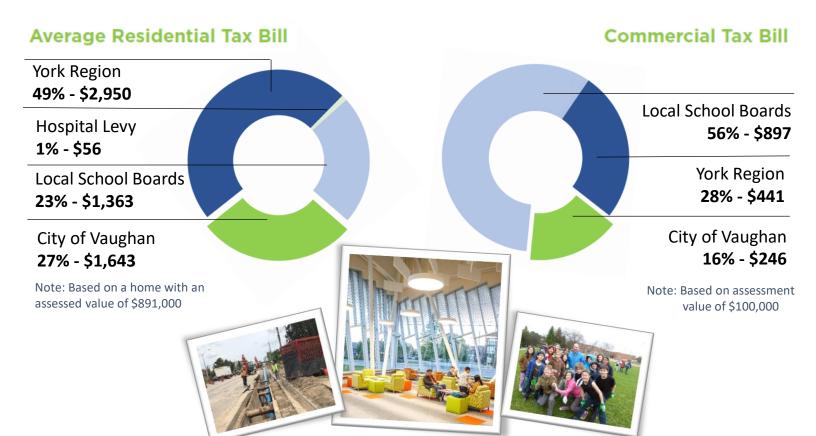


2022 Capital Plan

- Growth, \$185.7M
- Infrastructure Renewal, \$87.6M
- Service Enhancement, \$2.7M



Where Do Taxes Go? Understanding the Tax Bill





What Do Taxes Fund? Understanding the Tax Bill

City Expenditures by Service (per tax dollar)

\$0.18 Public Works & Road Services

\$0.17 Fire and Rescue Services

\$0.15 General Government, Legal & Clerks

\$0.11 Capital Investment & Debt Servicing

\$0.10 Community Services

\$0.10 Infrastructure Development

\$0.09 Planning & Growth

\$0.07 Vaughan Public Libraries

\$0.03 Fulfil Council's priorities by City Manager,

Internal Audit, Integrity Comm. and others

\$1.00 Total

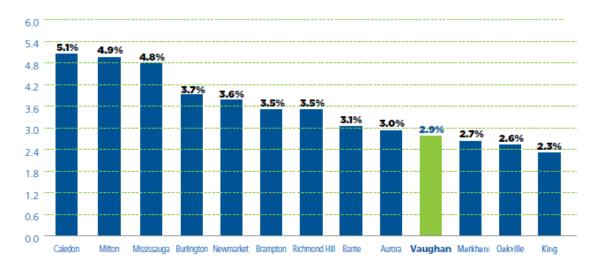




Property Tax Rate Among Lowest in GTA

It is anticipated that Vaughan's total tax rate will continue to be one of the lowest in 2021. The Draft 2021 Budget builds on this commitment to prudent fiscal management by maximizing the responsible use of every tax dollar collected.

Municipal Property Tax Increases: Five-year Average (2016-2020)

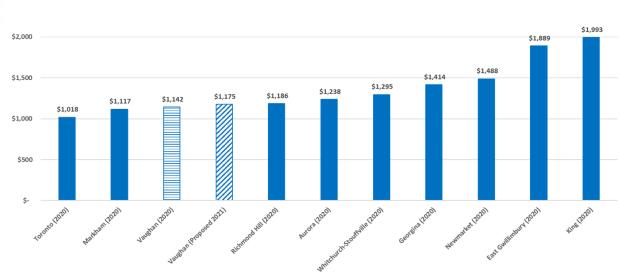




\$2,500

Water and Wastewater Rates Among Lowest in GTA





- For 2021 the combined draft rate is \$4.7007/m³ representing a 2.9% increase over 2020.
- The increase to the average household that consumes 250 cubic metres will be approximately \$33.12 annually or \$2.76 per month.



Next StepsFuture Meeting Dates

City of Vaughan

- **Dec 8:** Portfolio Reviews
- <u>Dec 15:</u> Adoption of 2021
 Budget and 2022 Financial
 Plan

Public deputations are encouraged at all budget meetings

York Region

- March 4, 11: Committee of Whole Reviews
- March 25: Budget Approval with Regional Council