

#### SPECIAL COMMITTEE OF THE WHOLE (Budget) - DECEMBER 4, 2024

#### **COMMUNICATION**

#### Distributed November 29, 2024

C1. Presentation material.

Item No.

1

**Disclaimer Respecting External Communications** 

Communications are posted on the City's website pursuant to Procedure By-law Number 7-2011. The City of Vaughan is not responsible for the validity or accuracy of any facts and/or opinions contained in external Communications listed on printed agendas and/or agendas posted on the City's website.

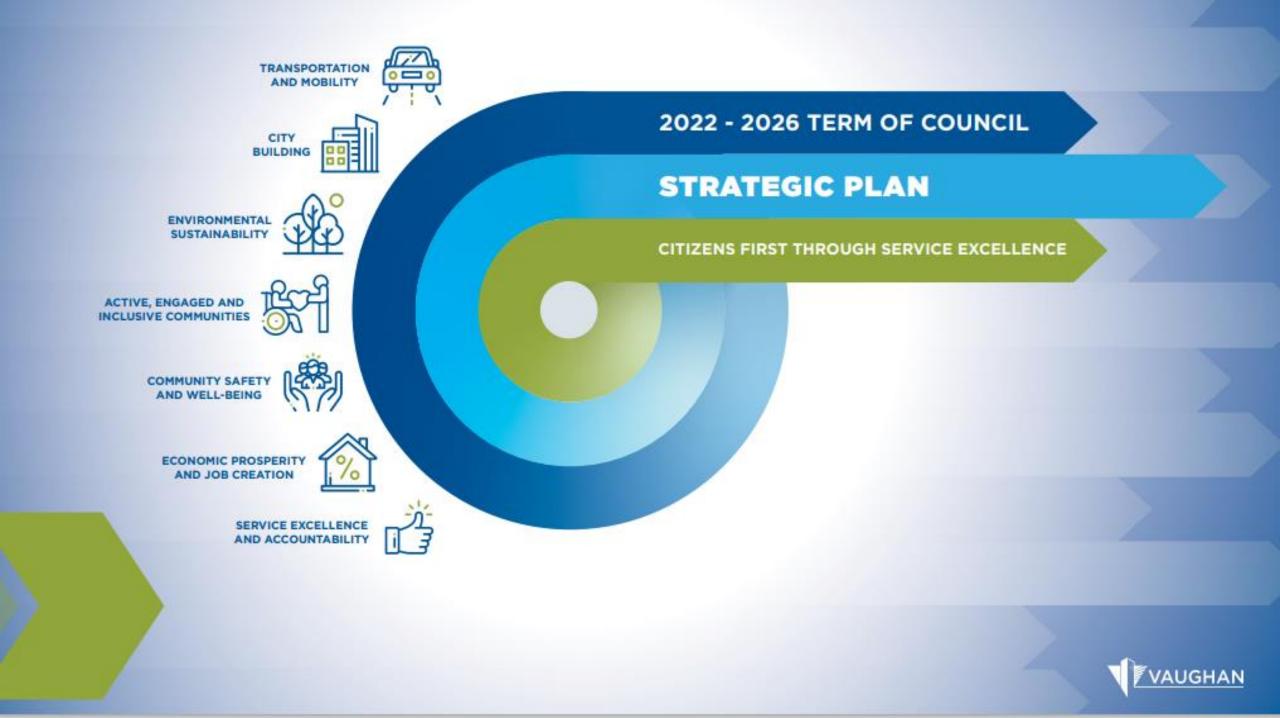
Please note there may be further Communications.

C 1 Communication Sp. CW – December 4, 2024 Item No. 1

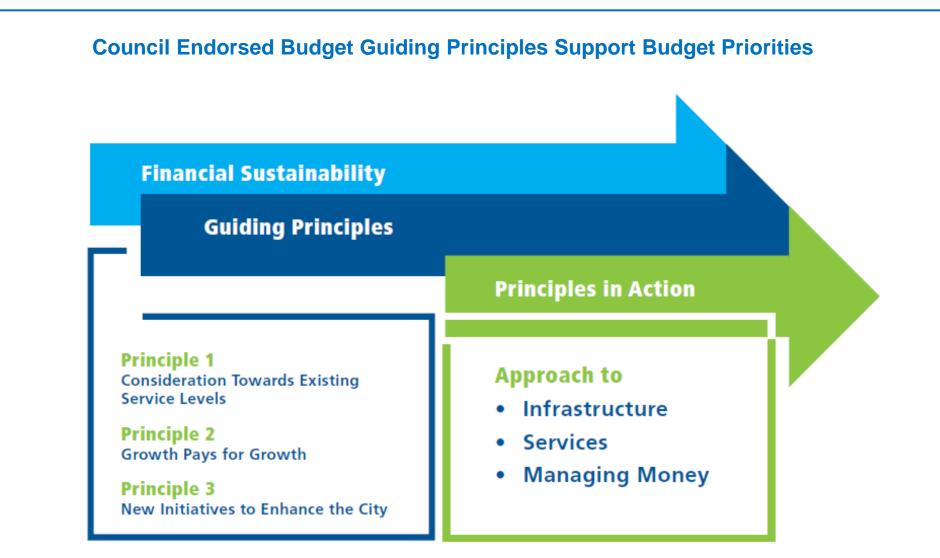
## **Proposed 2025 Budget and 2026 Financial Plan**

Special Committee of the Whole (Budget) December 4, 2024



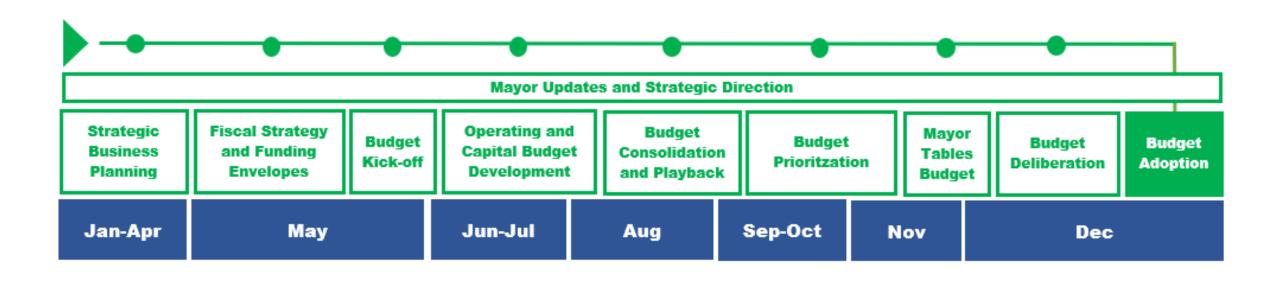


## **Financial Sustainability and Fiscal Transparency**





# **Strategic Planning and Budget Process**



**Public Engagement on Budget Process** 



# **2025 Budget – Context**

#### Continued uncertainty....Inflation and interest rates remain high; COVID recovery; changing Provincial legislation

#### **Continued High Inflation and Interest Rates**

- CPI easing but still costs remain at a heightened level (2.0% in October 2024)
- Increases in almost all spending categories...especially fuel and construction / material
- BoC interest rates begun to decline in 2024...currently at 3.75% since October 2024

#### **Economic Activity Recovery from COVID-19**

- Economic activity back to pre-COVID levels for some key City's services (e.g. Recreation, MAT)
- On-going impact of alternative work arrangements and changes to consumer spending patterns

#### **Changing Provincial Legislation**

- Bill 23 (More Homes Built Faster Act)....Reduces ability to collect growth-related infrastructure revenue
  - Future impact curtailed through introduction of Bill 185 (Cutting Red Tape to Build More Homes Act)
  - Changes Regional Planning responsibilities....transition underway
- Bill 131 (Transportation for the Future Act)....Allows municipalities to impose Station Contribution Fees to recover construction costs of new GO stations

#### All of which can impact City's finances...

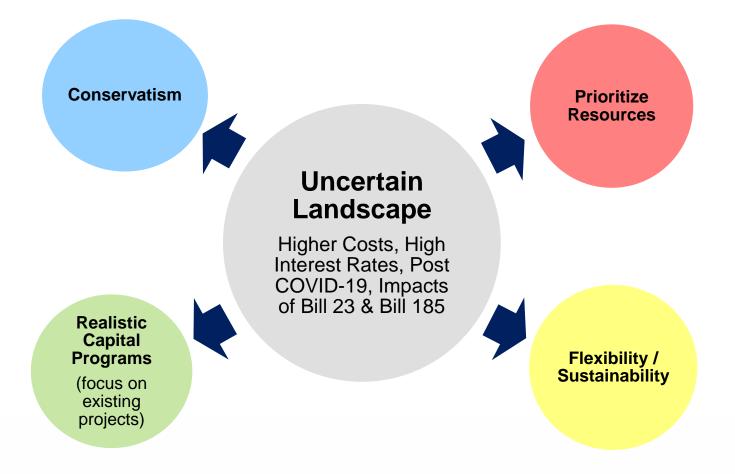
- Significant upward pressure on capital project costs and cost of borrowing
- Unpredictable user fee revenue patterns
- Reduced and unpredictable growth-related revenues...potential for delayed projects, reduced service levels, increased property taxes





# **2025 Budget – Guiding Principles**

The City of Vaughan's budget is built on the principles of integrity, accountability and responsibility. It is focused on keeping property tax rates low, respecting taxpayers' hard-earned money and delivering quality public services.

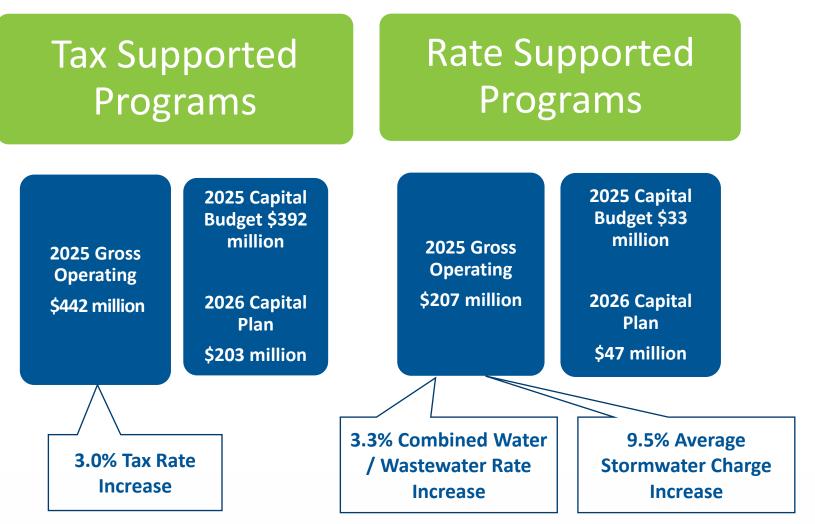






# **Budget Summary**

#### 2025 Budget and 2026 Capital Plan:





## **2025 Tax Supported Operating Budget**


\$M	2023 Year-End Actuals	2024 Approved Budget	2025 Proposed Budget	2026 Plan
Gross Operating	373.9	377.4	441.9	463.9
Less: Non-Tax Revenue	139.1	131.9	185.2	195.9
Net Operating	234.9	245.5	256.6	268.0
Payment In Lieu of Taxes	2.3	2.4	2.4	2.4
Supplemental Tax	3.0	2.7	3.0	3.0
Net Levy	229.5	240.4	251.2	262.6
Incremental Levy Requirement	9.8	10.4	10.8	11.3
Revenue from Assessment Growth	3.4	3.5	3.6	3.8
Revenue from Incremental Tax Rate	6.4	6.9	7.2	7.5
Incremental Tax Rate	2.90%	3.00%	3.00%	3.00%

Note: Some numbers may not add up due to rounding

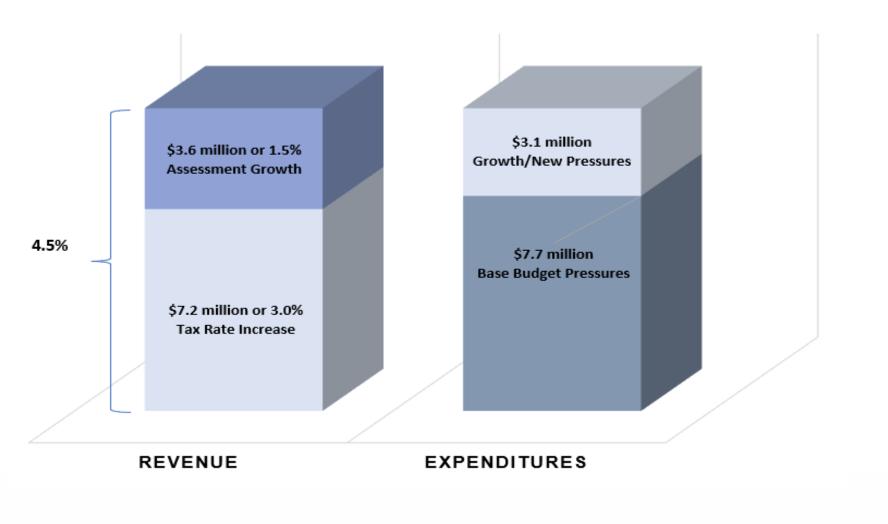
Financial Plan for 2026 will be reassessed during the next annual budget process

Operating impact of North Maple Regional Park, Fire Station 7-12, West Woodbridge Library of \$1.5 million contained within 3% tax rate increase in 2025. Annualized net pressure - additional \$2.9 million in 2026.





# **2025 Tax Levy Analysis**





### **2025 Water/Wastewater/Stormwater Operating Budget**

	2023	2024	2025	2026
\$M	Actuals	Approved	Proposed	Plan
	Actuals	Budget	Budget	
Revenue				
Water/Wastewater Revenues	181.3	187.2	191.9	197.7
Water/Wastewater Purchases	134.9	147.0	149.4	154.3
Gross Margin (A)	46.4	40.1	42.5	43.4
Other Revenues (B)	12.5	13.8	15.0	16.2
Less: Expenditures (C)	29.1	33.8	34.3	34.6
Less: Reserve Contribution (D)	29.8	20.1	23.2	25.0
Net Operating Budget (A+B-C-D)	0.0	0.0	0.0	0.0
Water/Wastewater Rate Increase	3.3%	3.9%	3.3%	3.3%
Stormwater Charge Increase	<b>5.2%</b>	9.5%	9.5%	TBD*

\*Will be dependant on the Stormwater Rate Study.





## **2025 Water/Wastewater/ Stormwater Expenditures**

### Water & Wastewater

CITY (operating)	\$ 26.0	14%
CITY (reserves)	\$ 17.7	9%
<b>REGION (purchases)</b>	<u>\$149.4</u>	<u>    77%</u>
TOTAL	\$193.1	100%

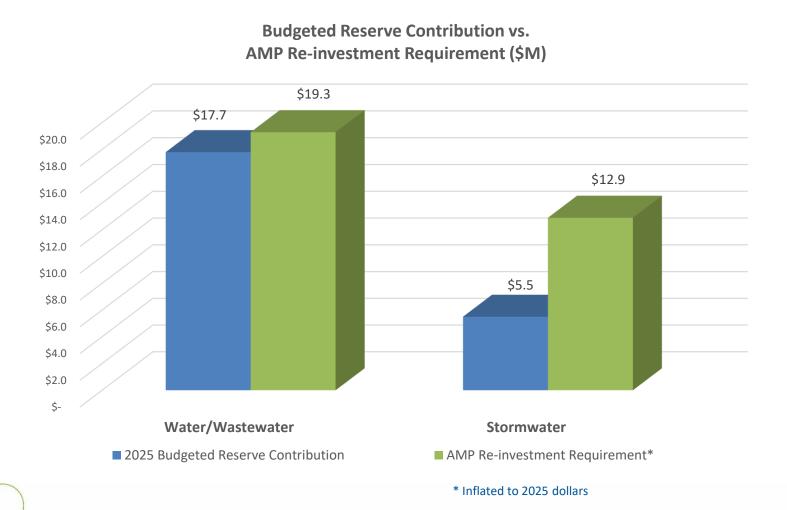
### Stormwater

\$	8.3	60%
<u>\$</u>	5.5	40%
\$	13.8	100%
	<u>\$</u>	\$ 8.3 <u>\$ 5.5</u> \$ 13.8

\*All financial figures are in millions of dollars



## **2025 Water/Wastewater/Stormwater Reserve Analysis**







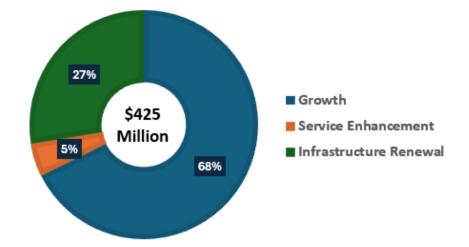




### **Capital Project Investments**

#### **2025 Capital Investment**

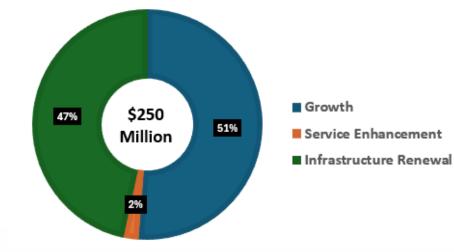
Growth, \$287.6 M Infrastructure Renewal, \$117.0 M Service Enhancement, \$20.1 M



#### **2026 Capital Plan**

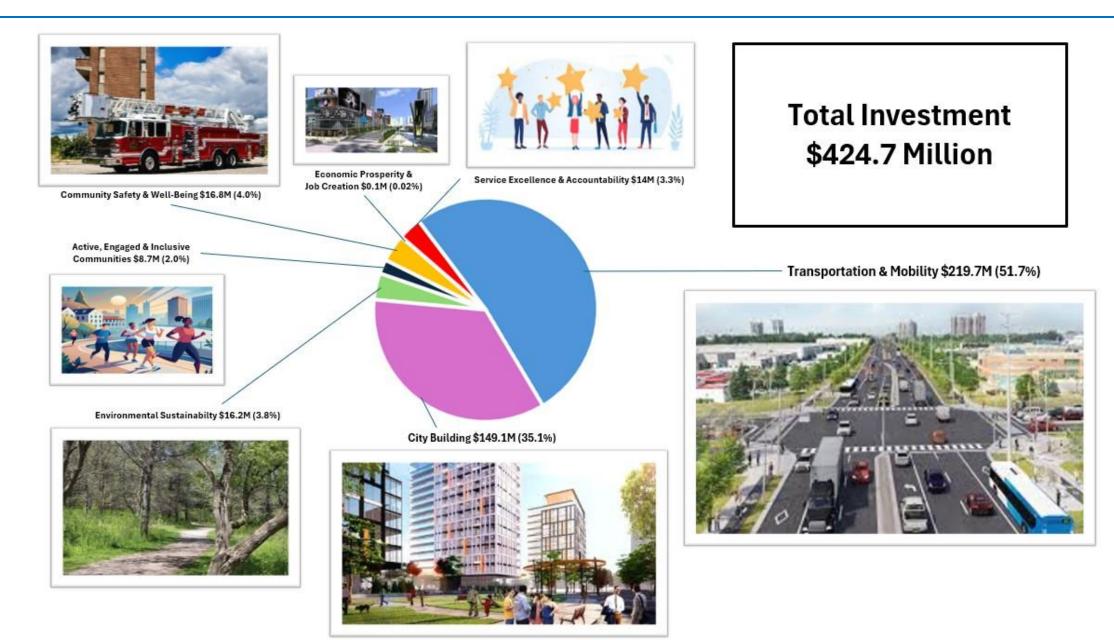
Growth, \$127.8 M

- Infrastructure Renewal, \$116.3 M
- Service Enhancement, \$5.4 M





### **2025 Capital Budget by Term of Council Strategic Priorities**



# 2025 Capital Budget & 2026 Plan

#### **Term of Council Strategic Priorities**

(\$M)	2024 Budget	2025 Proposed Budget	2026 Plan	2025-2026 Total	2025-2026 # of Projects
Transportation and Mobility	70.5	219.7	107.7	327.4	65
City Building	77.6	149.1	94.4	243.6	104
Environmental Sustainability	20.2	16.2	23.7	39.9	45
Active, Engaged and Inclusive					
Communities	8.3	8.7	6.6	15.3	12
Community Safety and Well-being	6.5	16.8	3.0	19.8	27
Economic Prosperity and Job Creation	0.6	0.1	0.2	0.3	1
Service Excellence and Accountability	32.7	14.0	13.9	27.9	98
Total New capital Budget Asks	216.5	424.7	249.5	674.2	352



## Where Do Taxes Go? Understanding the Tax Bill



### **What Do Taxes and Non-Tax Revenues Fund?**



## **City Expenditures by Service\***

**\$0.23** Public Works & Road Services **\$0.14** Fire and Rescue Services **\$0.11** Infrastructure Development **\$0.11** Community Services **\$0.10** Capital Investment & Debt Servicing **\$0.08** Corporate Services / Office of the CFO **\$0.07** Planning & Growth **\$0.06** Vaughan Public Libraries **\$0.06** Legal and Administrative Services **\$0.04** City Manager and Other Offices \$1.00 Total

\* Budget information presented is based on the organizational structure prior to Nov 14, 2024. Budgets will be re-stated in 2025 on a cost-neutral basis to reflect the new organizational structure as of November 14, 2024.



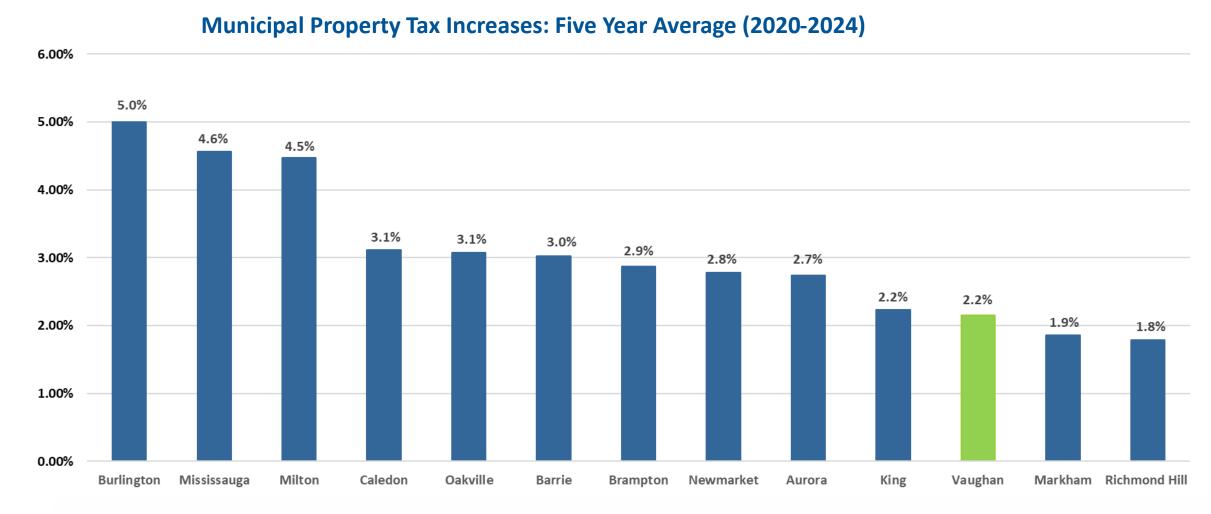
## **York Region – 2025 Tax Rate Increases (Projected)**

#### as of 11/29/24

	When publicly available	2025 Tax Increase (proposed)
Vaughan	Nov 27th	3.00%
Aurora	Oct 29th	<b>3.50</b> %
East Gwillimbury	TBD	TBD
Georgina	Nov 5th	<b>4.99</b> %
King	Nov 1st	4.43%
Markham	Oct 28th	3.88%
Newmarket	Oct 21st (cap, rate-supported) Nov 11th (tax-supported)	2.99%
Richmond Hill	Nov 5th	<b>4.50</b> %
Whitchurch-Stouffville	Nov 6th	5.69%
York Region	Oct 24th	4.55%



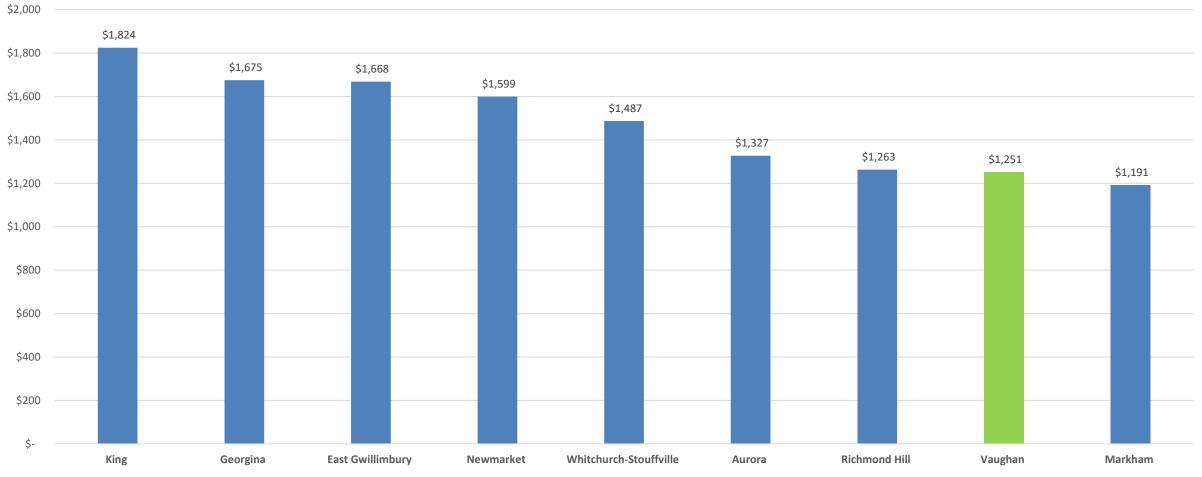
# **Property Tax Rate Among Lowest in GTA**



\* Proposed 2025 tax rate increase of 3.0% maintains Vaughan's 5-Year Average at 2.2%



### Water and Wastewater Rates Among Lowest in York Region



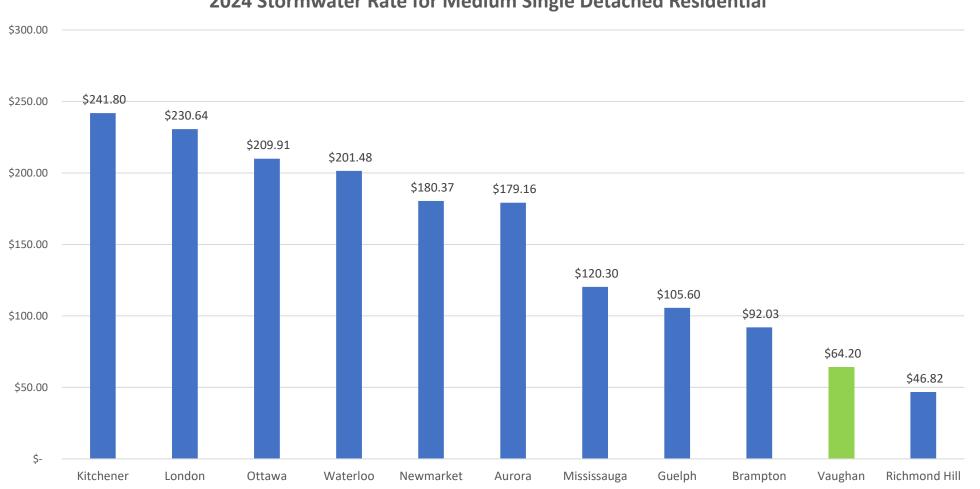
2024 Annual Cost Based on 240 M<sup>3</sup>

• For 2025 the combined water and wastewater rate is \$5.3843/m<sup>3</sup> representing a 3.3% increase over 2024.

• This equates to an annual cost for 2025 of \$1,292 for an average household that consumes 240 cubic metres and an increase of \$41.28 or \$3.44 per month compared to prior year.



### **Stormwater Charge Among Lowest in Ontario**



2024 Stormwater Rate for Medium Single Detached Residential

The 2025 stormwater rate for single detached residential is \$67.73, a \$3.53 increase over 2024.



## **Long-Range Fiscal Planning**

Key findings from the Long-Range Fiscal Plan (LRFP) developed by Hemson Consulting and presented to Council in December 2022:

- Potential tax rate "spikes" due to pressures for repair / replacement of assets;
- Infrastructure funding gap between \$1.8 billion and \$2.0 billion (2022-2042); and
- Infrastructure reserves potentially drop below \$5 million by 2038.


# LRFP informed development of the 2025 Budget and 2026 Financial Plan:

• Long-term financial outlook - pressures proactively managed before they occur to keep tax rates affordable.

#### **Potential Strategies to Narrow the Infrastructure Funding**

Gap (Recommended by Hemson Consulting):

- ✓ Manage timing / scope of capital projects
- ✓ Strategic use of debt
- ✓ Leverage discretionary reserves
- Continue to seek other funding options/strategies for addressing Infrastructure Reserves





### **Next Steps** Future Meeting Dates (Vaughan)

### **City of Vaughan**

- <u>Dec 4</u>: Special Committee of the Whole

   Budget
- **Dec 17:** Special Council Budget
- <u>Dec 17-27</u>: Adoption of 2025 Budget and Endorsement of the 2026 Financial Plan

Public deputations are encouraged at all budget meetings

### **York Region**

- <u>Oct 24:</u> Budget Tabling (Regional Council)
- <u>Nov 7</u>: Budget Reviews at Committee of the Whole
- <u>Nov 28:</u> Budget Approval (Regional Council)

